EUREX Architects of trusted markets



# Eurex/ KRX Link

Introduction of KRX Derivatives on Eurex/ KRX Link

May 2024



### The Only After-Hours\* Trading Venue for KRX Products

More than 398 million\*\* Eurex KOSPI Products traded since inception

#### Access to KOSPI after-hours market

- 24-hour trading and clearing enables market participants to react to overnight events and market movements and trade one of the most liquid derivatives in the world
- Eurex contract is currently the only venue where international investors can access KOSPI derivatives during the Korean night trading session (Eurex CET hours)

### Fully fungible products

 Eurex KOSPI products are fully fungible with the corresponding contracts at KRX

#### Attractive and liquid market

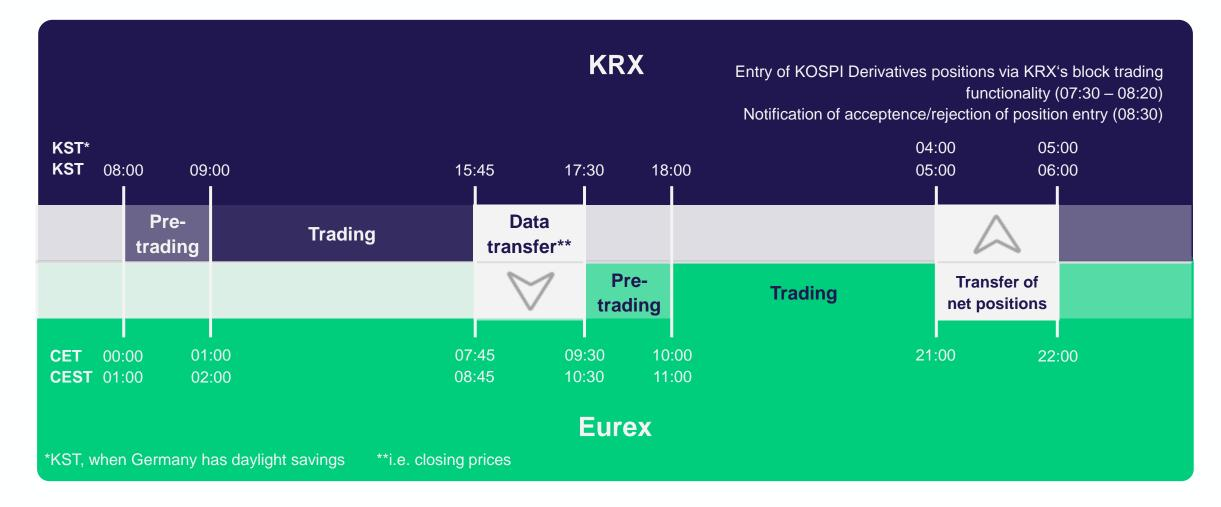
- USDKRW Futures saw 57% YoY increase in ADV (2023 vs 2024 YTD)
- Global market makers are being on-boarded to participate in providing liquidity
- 231k contracts traded daily on the Eurex/ KRX Link in 2024

#### **Exchange traded benefits**

 Eurex's leading trading, clearing and risk management functionalities help to reduce counterparty risks and increase margin efficiencies

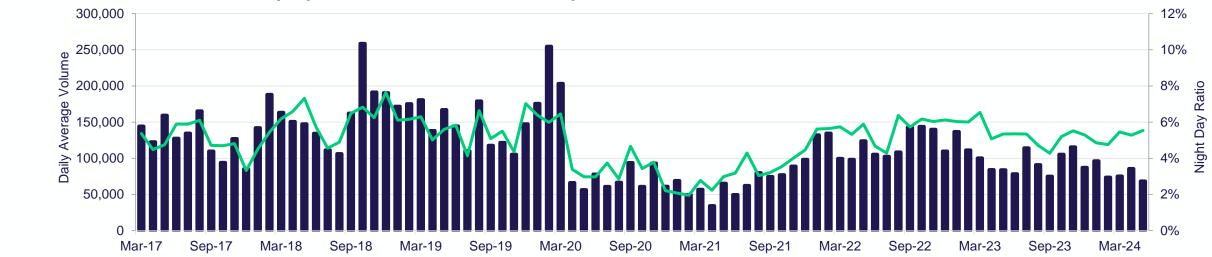
### **Eurex/ KRX Link Trading Timetable**

Scheduled data and net position transfers ensure seamless trading across the Link



## **Trading Statistics of KOSPI 200 Monthly Options**

Average daily volume (ADV) of 80,069 contracts traded in 2024



#### Eurex KOSPI 200 Monthly Options OKS2 – Volume Development

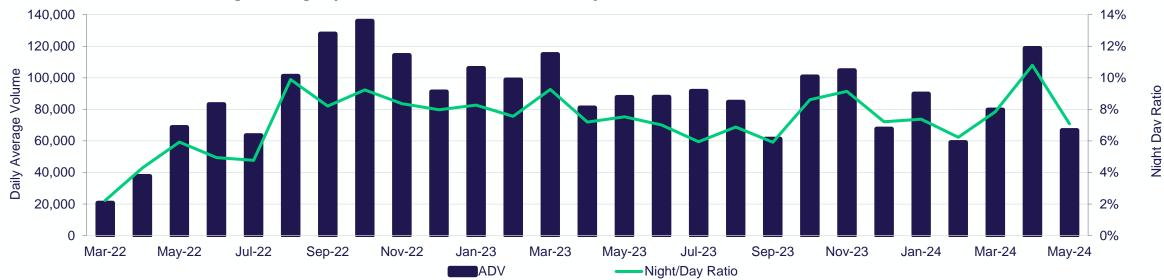
\*ADV after the second Multiplier Change

Change — Night/Day Ratio

Year	Contract	Average Daily	ADV YoY	Night/ Day	%		
Teal	Volume	Volume	Change	Ratio	Agent	Market Maker Principal	Principal
2024*	8,006,935	80,069	-18.9%	5.1%	60.9%	34.5%	4.6%
2023	23,882,957	98,690	-17.5%	5.4%	63.4%	30.2%	6.4%
2022	29,071,687	119,637	78.4%	5.6%	62.3%	30.6%	7.1%
2021	16,429,015	67,057	-36.9%	3.1%	70.2%	29.3%	0.5%
2020	26,046,645	106,313	-25.8%	4.3%	65.0%	30.2%	4.8%

### **Trading Statistics of KOSPI 200 Thursday Weekly Options**

Average daily volume (ADV) of 83,576 contracts traded in 2024

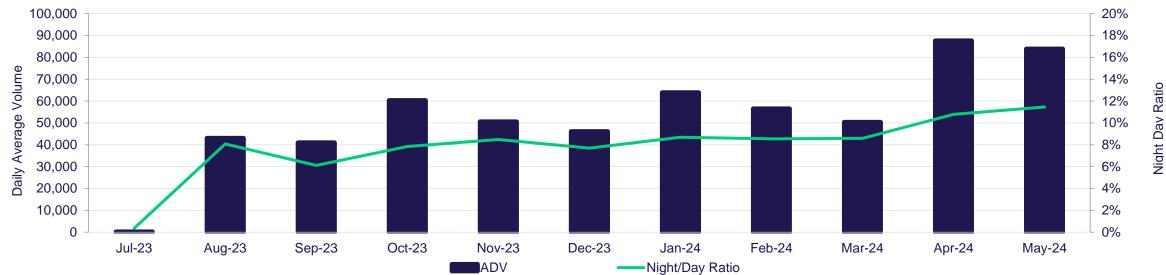


#### Eurex KOSPI 200 Thursday Weekly Options OKW – Volume Development

Year	Contract	Average Daily	ADV YoY	Night/ Day Market Share – Volume %			
	Volume	Volume	Change	Ratio	Agent	Market Maker	Principal
2024*	6,435,342	83,576	-8.4%	7.9%	74.0%	21.9%	4.1%
2023	17,061,512	91,238	1.5%	8.1%	73.2%	21.1%	5.7%
2022	13,038,465	89,920	-	7.3%	76.1%	20.2%	3.8%

### **Trading Statistics of KOSPI 200 Monday Weekly Options**

Average daily volume (ADV) of 68,418 contracts traded in 2024

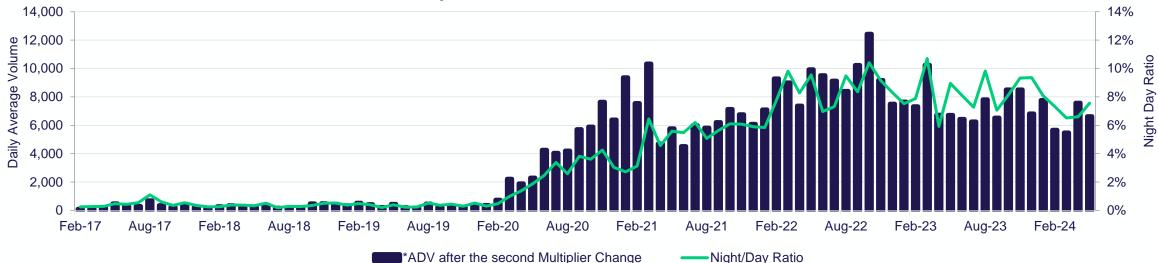


#### Eurex KOSPI 200 Monday Weekly Options OKM – Volume Development

Year	Contract	Average Daily	ADV YoY	Night/ Day	Night/ Day Market Share – Volume %		
	Volume	Volume	Change	Ratio Agent Market Maker Pr		Principal	
2024*	6,773,370	68,418	43.7%	9.7%	76.3%	19.7%	4.0%
2023	4,810,427	47,628	-	7.6%	77.8%	21.0%	1.2%

### **Trading Statistics of Mini-KOSPI 200 Futures**

Average daily volume (ADV) of 6,660 contracts traded in 2024



#### Eurex Mini KOSPI Futures FMK2 – Volume Development

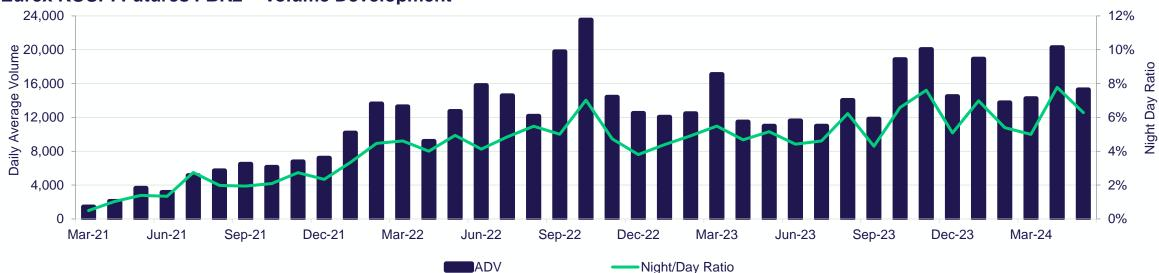
\*ADV after the second Multiplier Change

**Average Daily** ADV YoY Night/ Day Market Share – Volume % Contract Year Volume Volume Change Ratio Market Maker **Principal** Agent 2024\* 666,010 6,660 -11.1% 7.2% 42.7% 44.4% 13.0% -17.4% 8.3% 44.4% 42.7% 12.8% 2023 1,812,754 7,491 2022 2,204,737 9,073 35.9% 8.4% 55.8% 35.8% 8.5% 2021 1,636,064 6,678 74.6% 4.8% 68.0% 27.9% 4.1% 2020 3,825 1091.6% 2.4% 82.6% 15.7% 1.7% 937.059

\* Data as of 31/05/2025

# **Trading Statistics of KOSPI 200 Futures**

Average daily volume (ADV) of 16,579 contracts traded in 2024

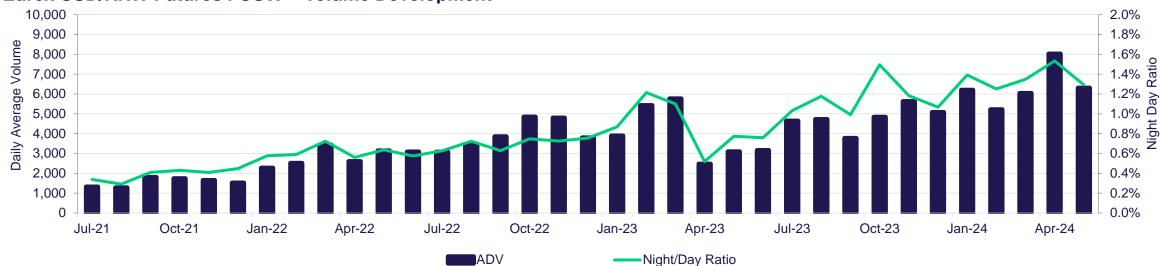


#### Eurex KOSPI Futures FBK2 – Volume Development

Market Share – Volume % **Average Daily** ADV YoY **Night/ Day** Contract Year Volume Volume Change Ratio Market Maker **Principal** Agent 2024\* 1,657,911 16,579 19.5% 6.3% 42.4% 50.5% 7.1% 2023 -2.7% 5.3% 45.5% 48.7% 5.8% 3,356,376 13,869 2022 186.0% 4.7% 54.8% 37.4% 7.8% 3,464,692 14,258 2021 962,343 4,986 1.8% 66.0% 32.2% 1.8% -

# **Trading Statistics of USDKRW Futures**

Average daily volume (ADV) of 6,365 contracts traded in 2024



#### Eurex USD/KRW Futures FCUW – Volume Development

Year	Contract	Average Daily	ADV YoY	Night/ Day	Ma	arket Share – Volume	%
i cai	Volume	Volume	Change	Ratio	Agent	Market Maker	Principal   27.3%   24.3%   27.7%
2024*	636,488	6,365	44.5%	1.4%	35.9%	36.8%	27.3%
2023	1,065,792	4,404	29.0%	1.0%	51.2%	24.5%	24.3%
2022	829,732	3,415	116.5%	0.7%	68.2%	4.1%	27.7%
2021	168,750	1,577	-	0.4%	65.6%	0.0%	34.4%

### **KOSPI 200 Monthly Options**

**Quoting period:** Continuous quotation for an average of 70% of the trading period between 10:00 and 17:30 CET or 11:00 and 17:30 CEST (calculated on a monthly average) on each Exchange trading day per calendar month for the **first two expiration months**.

**Strikes to quote:** Calls and puts in 9 strikes out of a strike price window of 17 strikes around the current underlying price in each of the first two expiration months; i.e. 18 series to be quoted in total for each of the first two expiration months.

Minimum quote size: 10 contracts on the bid and ask side for the front month, 5 contracts for the second expiration.

In Fast Market, maximum spreads will be increased by 100% and the minimum quote size will be reduced by 50%.

**Since 1st September 2019**, Liquidity Provider (LP) quotation with two-sided limit orders are included in the LP measurement for that respective product. The provisioning of liquidity via quotes remain unchanged.

Bid up to	Maximun	n Spread	Note
	Expiration 1	Expiration 2	Note
≤ 1.50	0.15 index points	0.2 index points	
≤ 20.00	10%	15%	Performant Liquidity Providers receive 50% off the transaction fees, i.e. they pay 0.02bp instead of 0.04bp.
> 20.00	2 index points	3 index points	

Upon fulfilment of basis requirements, LPs shall receive 50% fee rebates on the respective execution type (Orderbook or TES).

### **KOSPI 200 Weekly Options**

Quoting period: Continuous quotation for an average of 70% of the trading period between 10:00 and 17:30 CET or 11:00 and 17:30 CEST.

Strikes to quote: Calls and puts in 9 strikes out of a strike price window of 17 strikes.

**Minimum quote size:** 10 contracts on the bid and ask side for the available expiry.

**Package block requirements:** To fulfil the package requirements, the basis requirements stated above need to be fulfilled for all KOSPI 200 Weekly Options (OKW1, OKW3, OKW4, OKW5) at each relevant available expiry.

Liquidity provider rebates: Upon fulfilment of basis and package requirements, LPs shall receive 50% fee rebates on the respective execution type (Orderbook or TES).

Bid up to	Maximum Spread	Note		
•	Expiration 1			
≤ 1.50	0.15 index points			
≤ 20.00	10%	Performant Liquidity Providers receive 50% off the transaction fees, i.e. they pay 0.02bp instead of 0.04bp.		
> 20.00	2 index points			

### Mini-KOSPI 200 Futures

#### The permanent quote (order-book) obligations include:

- 1. minimum quote size
- 2. pre-defined number of expirations
- 3. maximum spread
- 4. minimum quoting period
- 5. minimum quote size will be reduced by 50% and the maximum quote spreads will be doubled during fast market conditions

Upon fulfilment of basis requirements, LPs shall receive 50% fee rebates on the respective execution type (Orderbook or TES).

Front Month	Requirements	Note
Min Quote Size [Bid / Ask contracts]	10 contracts	Quote <b>the Front month</b> via M-Account (5 trading days
Maximum Quote Spreads [Ticks / Absolute]	10 ticks/0.20 index points	before expiry quote either the Front or the next expiration month can be quoted)
Quoting Period	Continuous quotation for an average of <b>70</b> % of the trading period between 10:00 and 17:30CET or 11:00 and 17:30 CEST (calculated on a monthly average) on each Exchange trading day per calendar month	In Fast Market (definition and announcement by the Exchange), maximum spreads will be increased by 100% and the minimum quote size will be reduced by 50%

### **KOSPI 200 Futures**

#### The permanent quote (order-book) obligations include:

- 1. minimum quote size
- 2. pre-defined number of expirations
- 3. maximum spread
- 4. minimum quoting period

Upon fulfilment of basis requirements, LPs shall receive 50% fee rebates on the respective execution type (Orderbook or TES).

Front Month	Requirements	Note
Min Quote Size [Bid / Ask contracts]	2 contracts	
Maximum Quote Spreads [Ticks / Absolute]	2 ticks/0.10 index points	Quote the Front month via M-Account (5 trading days
Quoting Period	Continuous quotation for an average of <b>70</b> % of the trading period between 10:00 and 17:30CET or 11:00 and 17:30 CEST (calculated on a monthly average) on each Exchange trading day per calendar month	before expiry quote either the Front or the next expiration month can be quoted)

### Daily USDKRW Futures

#### The permanent quote (order-book) obligations include:

- 1. minimum quote size
- 2. pre-defined number of expirations
- 3. maximum spread
- 4. minimum quoting period

Upon fulfilment of basis requirements, LPs shall receive 50% fee rebates on the respective execution type (Orderbook or TES).

Front Month	Requirements for FCUW1	Requirements for FCUW2	Note	
Min Quote Size [Bid / Ask contracts]	20 contracts	40 contracts		
Maximum Quote Spreads [Ticks / Absolute]	5 ticks/0.50 points	10 ticks/1.00 points	Quote <b>the Front month</b> via M-Account (5 trading days before expiry quote either	
Quoting Period	Continuous quotation for an average of <b>70</b> 17:30CET or 11:00 and 17:30 CEST (ca Exchange trading day	the Front or the next expiration month can be quoted)		

### **Eurex/ KRX Link Product Overview**

### **Contract Specifications**

Product Name	Underlying	Eurex Product Code	Bloomberg	Reuters	Trading Hours	Minimum Price Change	Contract Multiplier
Daily Futures on KOSPI 200 Monthly Options	Relevant series of KOSPI 200 Options listed at KRX, determined by options class, maturity and strike	OKS2	OKS2K Index OMON	0#OKS2*.EX		0.05 points (KRW 12,500) when the price is quoted at or above 10 points 0.01 points (KRW 2,500) when the price is quoted below 10 points	KRW 250,000
Daily Futures on Mini- KOSPI Futures	Relevant Mini-KOSPI 200 Futures listed at KRX	FMK2	FXYA Index	0#FMK2:	10:00 – 21:00	0.02 points (KRW 1,000)	KRW 50,000
Daily Futures on KOSPI 200 Futures	Relevant KOSPI 200 Futures listed at KRX	FBK2	FZYA Index	0#FBK2:	CET 11:00 – 21:00 CEST	0.05 points (KRW 12,500)	KRW 250,000
Daily USDKRW Futures on US Dollar Futures	Relevant USD Futures listed at KRX	FCUW	KUDA Curncy	0#FCUW:	18:00 – 05:00 KST	0.1 points (KRW 1,000)	USD 10,000
Daily Futures on KOSPI 200 Thursday Weekly Options	Relevant KOSPI 200 Thursday Weekly Options listed at KRX	OKW1, OKW3, OKW4, OKW5	WOKS2KA Index OMON, WOKS2KC Index OMON, WOKS2KD Index OMON, WOKS2KE Index OMON	0#OKS21W*.EX, 0#OKS23W*.EX, 0#OKS24W*.EX, 0#OKS25W*.EX	18:00 – 04:00* KST	0.05 points (KRW 12,500) when the price is quoted at or above 10 points	
Daily Futures on KOSPI 200 Monday Weekly Options	Relevant KOSPI 200 Monday Weekly Options listed at KRX	OKM1, OKM2, OKM3, OKM4, OKM5	WOKS2M1 Index OMON, WOKS2M2 Index OMON, WOKS2M3 Index OMON, WOKS2M4 Index OMON, WOKS2M5 Index OMON	0#OKM1W*.EX, 0#OKM2W*.EX, 0#OKM3W*.EX, 0#OKM4W*.EX, 0#OKM5W*.EX		0.01 points (KRW 2,500) when the price is quoted below 10 points	KRW 250,000

\*During daylight savings time

### **Eurex/ KRX Link Product Overview**

Additional Information

#### **Contract term**

Every contract expires at the end of the exchange day on which it has been concluded on Eurex Exchange. Eurex KOSPI products can be traded on each day, provided that this day is an exchange day at both Eurex and KRX.

#### Last trading day

The last trading day is the final settlement day. Each trading day is also the last trading day.

#### **Final settlement price**

The daily settlement price of the Eurex KOSPI product is also the final settlement price, and is equivalent to the daily settlement price calculated by KRX for the underlying contracts admitted for trading on KRX on the respective exchange day as of the close of trading on KRX.

The cash flow resulting from the variation margin will be paid or received in KRW at a correspondent bank account in Korea.

### **Contacts**

**Mezhgan Qabool** Sales and Business Development Asia

Eurex Frankfurt AG Tel: +65 6597 3062 mezhgan.qabool@eurex.com **Global Marketing** Derivatives Global Business Development-KRX

Korea Exchange Tel: +82 51 662 2695 global\_marketing@krx.co.kr Jane Yeo Sales Asia

Eurex Frankfurt AG Tel: +852 2530 7807 jane.yeo@eurex.com Sophia Sung Client Service, Trading & Clearing

Eurex Frankfurt AG Tel: +65 6597 3077 sophia.sung@eurex.com

Sascha Semroch Equity & Index Product Development & Research

Eurex Frankfurt AG Tel: +49 69 211-1 50 78 Sascha.semroch@eurex.com Andreas Stillert FX Product Development & Research

Eurex Clearing AG Tel: +49 69 211-1 72 78 andreas.stillert@eurex.com Rachna Mathur Sales US

Eurex Frankfurt AG Tel: +1 212 309 9308 rachna.Mathur@eurex.com

### **Disclaimer**

#### © Eurex 2023

Deutsche Börse AG (DBAG), Clearstream Banking AG (Clearstream), Eurex Frankfurt AG, Eurex Clearing AG (Eurex Clearing) and Eurex Repo GmbH (Eurex Repo) are corporate entities and are registered under German law. Eurex Global Derivatives AG is a corporate entity and is registered under Swiss law. Clearstream Banking S.A. is a corporate entity and is registered under Luxembourg law. Deutsche Boerse Asia Holding Pte. Ltd., Eurex Clearing Asia Pte. Ltd. and Eurex Exchange Asia Pte. Ltd are corporate entities and are registered under Singapore law. Eurex Frankfurt AG (Eurex) is the administrating and operating institution of Eurex Deutschland. Eurex Deutschland is in the following referred to as the "Eurex Exchange".

All intellectual property, proprietary and other rights and interests in this publication and the subject matter hereof (other than certain trademarks and service marks listed below) are owned by DBAG and its affiliates and subsidiaries including, without limitation, all patent, registered design, copyright, trademark and service mark rights. While reasonable care has been taken in the preparation of this publication to provide details that are accurate and not misleading at the time of publication DBAG, Clearstream, Eurex, Eurex Clearing, Eurex Repo as well as the Eurex Exchange and their respective servants and agents (a) do not make any representations or warranties regarding the information contained herein, whether express or implied, including without limitation any implied warranty of merchantability or fitness for a particular purpose or any warranty with respect to the accuracy, correctness, quality, completeness or timeliness of such information, and (b) shall not be responsible or liable for any third party's use of any information contained herein under any circumstances, including, without limitation, in connection with actual trading or otherwise or for any errors or omissions contained in this publication.

This publication is published for information purposes only and shall not constitute investment advice respectively does not constitute an offer, solicitation or recommendation to acquire or dispose of any investment or to engage in any other transaction. This publication is not intended for solicitation purposes but only for use as general information.

All descriptions, examples and calculations contained in this publication are for illustrative purposes only.

Eurex and Eurex Clearing offer services directly to members of the Eurex Exchange respectively to clearing members of Eurex Clearing. Those who desire to trade any products available on the Eurex market or who desire to offer and sell any such products to others or who desire to possess a clearing license of Eurex Clearing in order to participate in the clearing process provided by Eurex Clearing, should consider legal and regulatory requirements of those jurisdictions relevant to them, as well as the risks associated with such products, before doing so.

Only Eurex derivatives that are CFTC-approved may be traded via direct access in the United States or by United States persons. A complete, up-to-date list of Eurex derivatives that are CFTC-approved is available at: http://www.eurexchange.com/exchange-en/products/eurex-derivatives-us. In addition, Eurex representatives and participants may familiarise U.S. Qualified Institutional Buyers (QIBs) and broker-dealers with certain eligible Eurex

equity options and equity index options pursuant to the terms of the SEC's July 1, 2013 Class No-Action Relief. A complete, up-to-date list of Eurex options that are eligible under the SEC Class No-Action Relief is available at: http://www.eurexchange.com/exchange-en/products/eurex-derivatives-us/eurex-options-in-the-us-for-eligible-customers... Lastly, U.S. QIBs and broker-dealers trading on behalf of QIBs may trade certain single-security futures and narrow-based security index futures subject to terms and conditions of the SEC's Exchange Act Release No. 60,194 (June 30, 2009), 74 Fed. Reg. 32,200 (July 7, 2009) and the CFTC's Division of Clearing and Intermediary Oversight Advisory Concerning the Offer and Sale of Foreign Security Futures Products to Customers Located in the United States (June 8, 2010).

#### **Trademarks and Service Marks**

Buxl®, DAX®, DivDAX®, eb.rexx®, Eurex®, Eurex Repo®, Eurex Strategy WizardSM, Euro GC Pooling®, FDAX®, FWB®, GC Pooling®, GCPI®, MDAX®, ODAX®, SDAX®, TecDAX®, USD GC Pooling®, VDAX®, VDAX-NEW® and Xetra® are registered trademarks of DBAG. All MSCI indexes are service marks and the exclusive property of MSCI Barra. ATX®, ATX® five, CECE® and RDX® are registered trademarks of Vienna Stock Exchange AG. IPD® UK Quarterly Indexes are registered trademarks of Investment Property Databank Ltd. IPD and have been licensed for the use by Eurex for derivatives. SLI®, SMI® and SMIM® are registered trademarks of SIX Swiss Exchange AG. The STOXX® indexes, the data included therein and the trademarks used in the index names are the intellectual property of STOXX Limited and/or its licensors Eurex derivatives based on the STOXX® indexes are in no way sponsored, endorsed, sold or promoted by STOXX and its licensors and neither STOXX nor its licensors shall have any liability with respect thereto. Bloomberg Commodity IndexSM and any related sub-indexes are service marks of Bloomberg L.P. PCS® and Property Claim Services® are registered trademarks of ISO Services, Inc. Korea Exchange, KRX, KOSPI and KOSPI 200 are registered trademarks of Korea Exchange Inc. BSE and SENSEX are trademarks/service marks of Bombay Stock Exchange (BSE) and all rights accruing from the same, statutory or otherwise, wholly vest with BSE. Any violation of the above would constitute an offence under the laws of India and international treaties governing the same.

The names of other companies and third party products may be trademarks or service marks of their respective owners.

Eurex Deutschland qualifies as manufacturer of packaged retail and insurance-based investment products (PRIIPs) under Regulation (EU) No 1286/2014 on key information documents for packaged retail and insurance-based investment products (PRIIPs Regulation), and provides key information documents (KIDs) covering PRIIPs traded on Eurex Deutschland on its website under the following link: http://www.eurexchange.com/exchange-en/resources/regulations/eu-regulations/priips-kids.

In addition, according to Art. 14(1) PRIIPs Regulation the person advising on, or selling, a PRIIP shall provide the KID to retail investors free of charge.